

Working Solutions



Washington Economic Development Association





Working Solutions



February 3, 2014

Winter Conference

William R Smith MS MBA CRC
Manager Washington Stay at Work Program
Department of Labor & Industry





Working Solutions



"WEDA needs you in order to help Washington State be a place where jobs can be created by great companies, large and small."

WSAW: Keeping employees and companies connected





Washington Stay at Work – Partnering for Success

Agenda


- It is all about the worker
- Legislatively mandated
- WSAW: What's It All About
- WSAW @ Two Years
- We need to work together







It's All About the Worker







Health effects of "worklessness":

- 2-3 times the risk of poor health
- 2-3 times the risk of mental illness
- Significant increased risk of depression
- Significant increase in overall mortality rate

Long term "worklessness" carries more risk to health than many "killer diseases" and more risk than most dangerous jobs. (e.g. construction, working on an oil rig)

Source: Journal of Insurance Medicine

SUICIDE CALL



Why Implement a Return-to-Work Program



Workers' Compensation Statistics*

	FY 2013	FY2012
Number of Claims Filed:	103,328	101,524
Number of Claims Accepted:	84,064	84,863
Number of New Time Loss:	19,740	20,205
Total Number of Days Lost from Work:	7,521,311	7,850,982
Total Benefits Paid: (medical treatment, partial wage replacement, disability and pension be employer reimbursements and Stay at Work)	\$1,474,970,905 enefits,	\$1,462,575,667

^{*}Department of Labor & Industries



Demographics of Accepted Claims* - FY2012



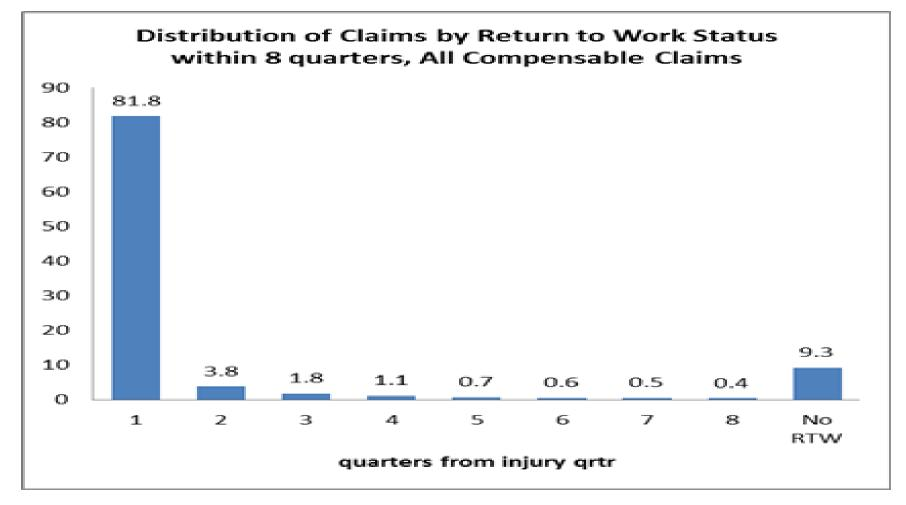
Percent of Injured Workers Male:	67%
Percent of Injured Workers Female:	33%
Average Worker Age at Injury:	38
Percent of Workers Under Age 30:	27%
Percent of Workers Age 30-50	46%
Percent of Workers Age 51 and Over	24%

^{*}Department of Labor & Industries





Absence Makes the Claim Grow Longer







Stay at Work Program

A legislatively mandated (EHB 2123) program providing financial incentives for *State Fund Employers* providing light duty or transitional work to employees recovering from on-the-job injuries.

RCW: 51.32.090

WAC: 296-16A







Reimbursements are available for:

- Wages
- Training
- Tools/Equipment
- Clothing







Key Elements

- Wage Reimbursement: 50% of base wages, up to \$10,000 or 66 days actually worked
- Training: \$1,000 if necessary
- Tools/Equipment: \$2,500 if necessary
- Clothing: \$400 if necessary



Wage Reimbursement

Pays

- 50% of base wage
- Excluding tips, commissions, bonuses, board, housing, fuel, health care, dental care, vision care, per diem, reimbursement for work-related expenses or any other payments.

For

- Up to 66 days actually worked (not necessarily consecutive)
- Up to \$10,000 per claim (whichever comes first.)
- 24-month period per claim

And

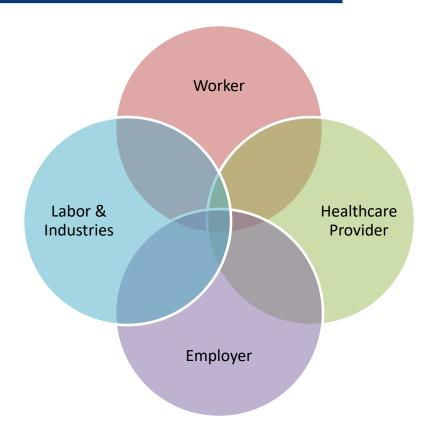
- Employer has 1 year to apply from first day of light duty or transitional work
- Reimbursements are per claim





Return to Work Partnerships

Return to Work Culture involves







Why Implement a Return-to-Work Program

Employee

- Improve recovery time
- Improve overall morale
- Retain regular salary
- Retain regular benefits / sick leave
- Reduce secondary complications (depression)
- Family/Social lifestyle maintained
- Reduce concern of job loss
- Avoid "Disability Syndrome"

Employer

- Improve overall morale
- Foster better employee communication/relationships
- Retain trained & experienced worker/workforce
- Avoid replacement/training costs
- Maintain productivity
- Reduce potential for fraud/abuse
- Helps reduce cost
- Return-to-Work Culture





Washington Farm Labor Association

 "Employers who use the program love it. Employers who don't use the program wish they did."





Testimonial



Association of Washington Business:

"With L&I's new Stay at Work program for injured employees, everyone wins...

...surprisingly easy paperwork."

Brian Mittge

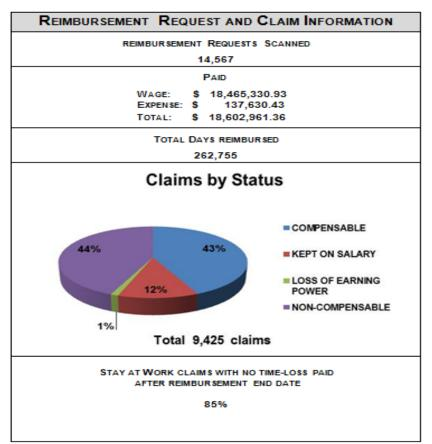


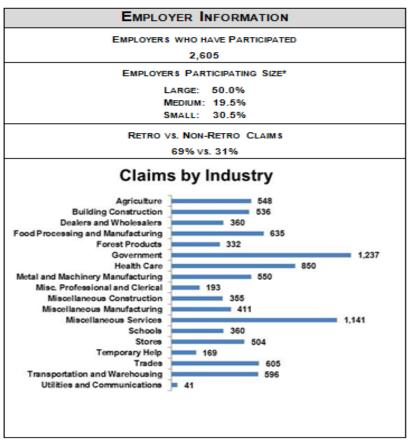




Jan 2012 – December 2013

Washington Stay at Work January 2012 - December 2013





^{*} Employer size is based on payroli hours submitted at the account level for 4 quarters. 1,920 annual hours are used to determine the number of FTEs for each account. The employer size is computed as: 0-25 FTEs = Small, 26-50 FTEs = Medium, 51+ FTEs = Large.








Total Reimbursements to date:

As of 01/24/14, 2,392 employers have received
 \$19,461,421.34 to keep 8,276 workers on light duty

and receiving wages.





Shawn Lynch, Health Safety Environmental Manager for **Convoy Supply**: Canadian Firm

"As a safety professional, I find the program amongst the best in North America. These incentives drive down cost, recovery time, and get injured workers back in the work force faster than national averages.





Eagle Transport – Spokane, WA

Shelly Martin – Human Resources

"I've worked with a lot of State Agencies across the United States. This is by far, the best program I have ever been involved with".



Where to find more information about the Stay at Work Program?

- Our website at: www.stayatwork.lni.wa.gov
- E-mail the Stay at Work Unit at: <u>stayatwork@Ini.wa.gov</u>
- Call the Stay at Work Unit at: 1-866-406-2482 or 360-902-4411



Thank you for your interest!

- Call or E-mail:
- William R.(Bill) Smith, MS, MBA,CRC
 Program Manager
 smwr235@lni.wa.gov (360)902-4748
- Christopher Ver Eecke, M.Ed, CRC, CCM, CDMS Vocational Outreach 360.902.4419
 verc235@Ini.wa.gov







Return to Work Partnerships

Washington Stay at Work

- TOGETHER
- EACH
- ACHIEVES
- MORE
- SUCCESS



